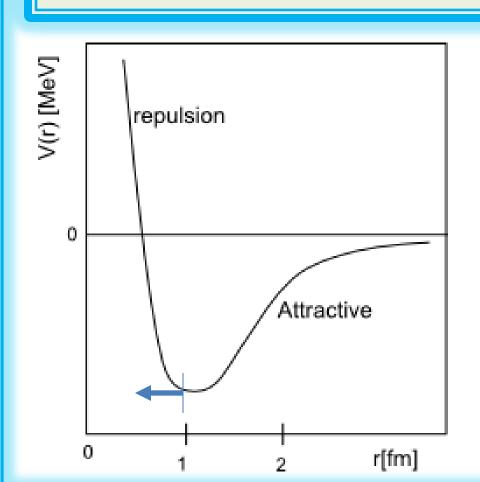


The Nucleon-Nucleon Short Range Correlations: Recent Result on ⁴He(e,e'p_{recoil})

Navaphon Muangma [Massachusetts Institute of Technology]



What are Short Range Correlations (SRCs)?

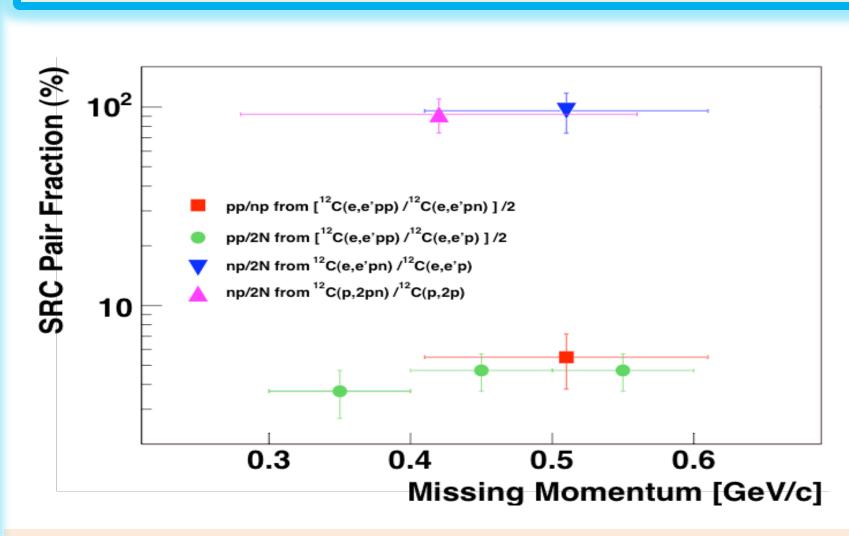


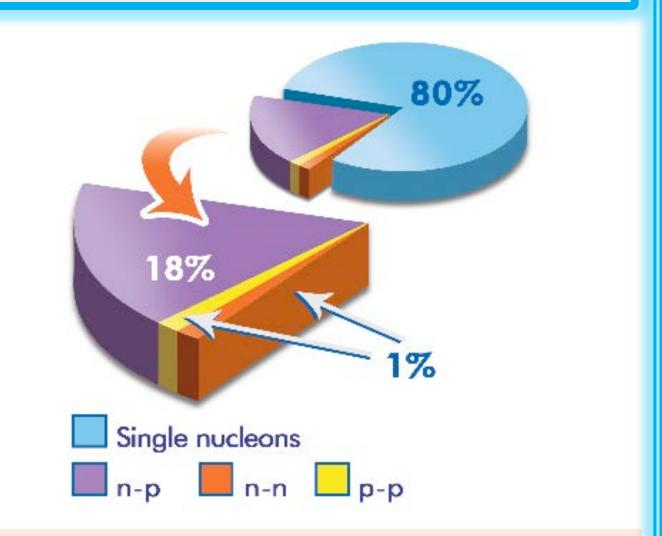
The two nucleon potential is attractive when the two nucleons are far apart but repulsive when they are closer together.

Nucleon-Nucleon Short Range Correlations (NN-SRCs) are phenomena when the two nucleon wave functions are strongly overlapped in the initial-state, causing two back-to-back highmomentum nucleons to be observed in the final state.

In this experiment, we have probed up to the limit of the repulsive core of the nucleon-nucleon potential illustrated by the arrow.

Previous Result from E01-005.



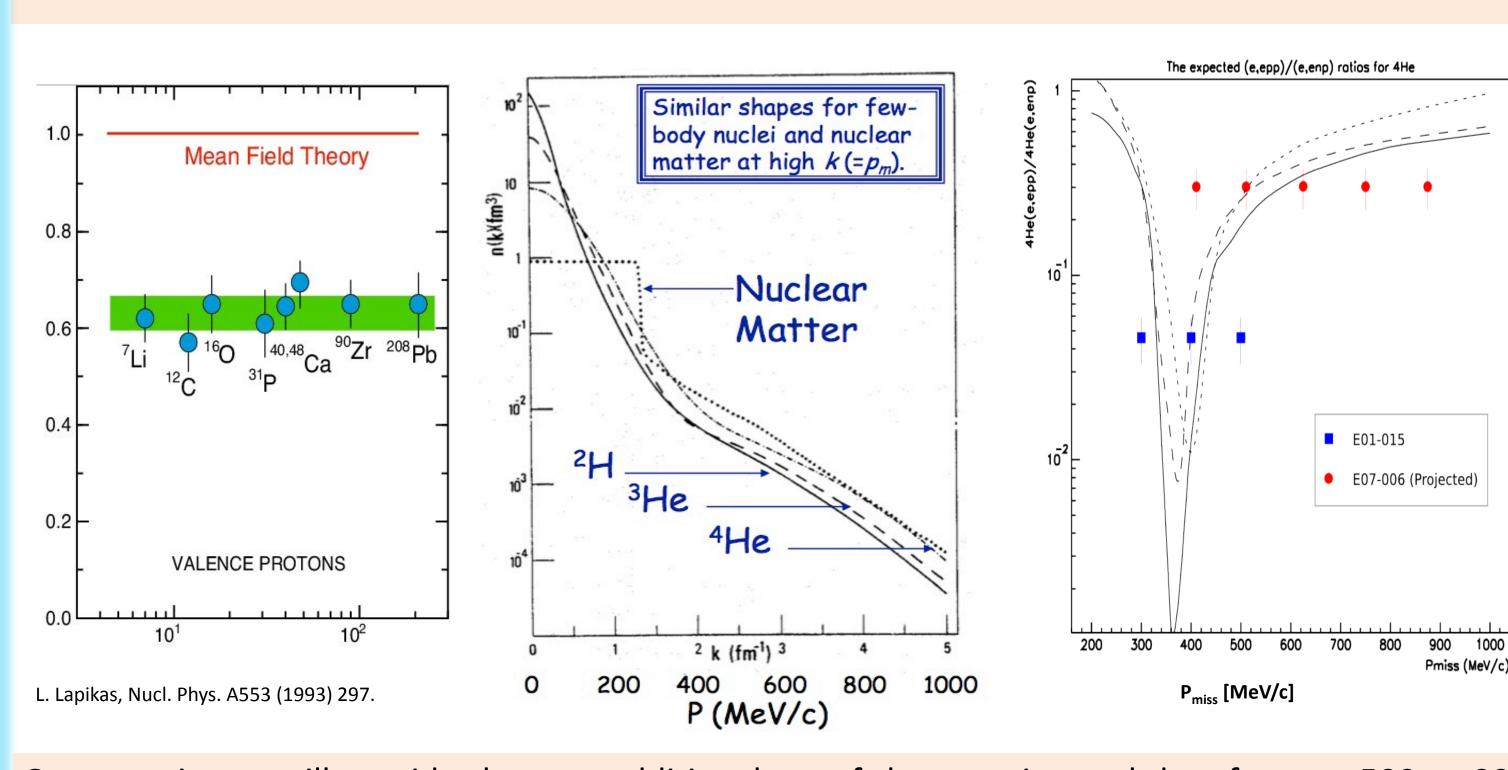


Experiment E01-015 measured the SRC pair fraction in ¹²C nuclei. Results are shown above. By including the inclusive (e,e') study of the SRC, we learn that within the missing momentum range 300-600 MeV/c, 20% of momentum distribution is the NN-SRC pair: 18% are np pairs, 1% are pp pairs, and 1% are nn pairs.

[R. Subedi et al., Science **320** (2008) 1476]

Why are SRCs interesting?

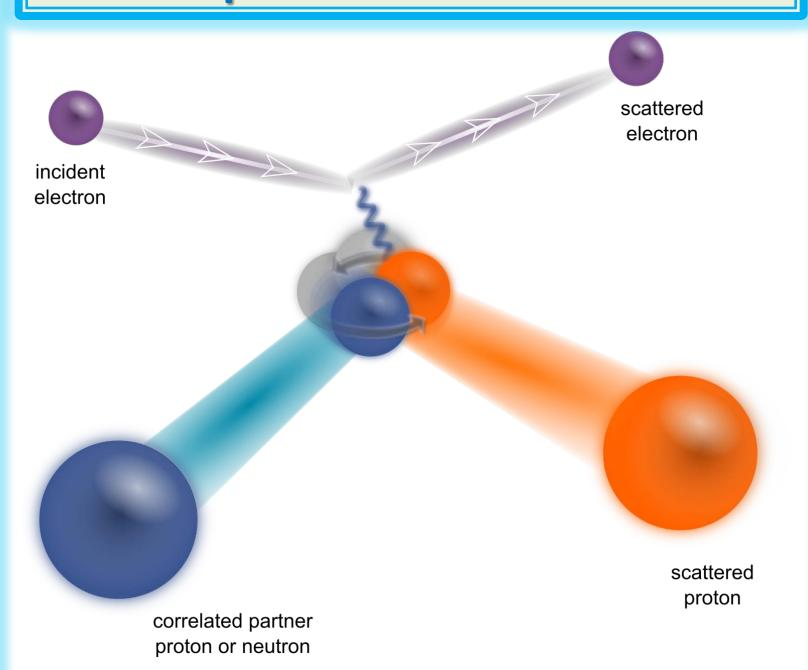
- 1. In the study of the nucleon *spectral function*, the shell model can only predict 60%. Long range correlations provide additional 20%. Short range correlations are believed to contribute the remaining 20%.
- 2. The measurement of nucleon momentum distributions for various nuclei yields a similar *high* momentum tail. Along with the shell model, the existence of NN-SRC pairs within the nuclei is believed to explain this behavior.
- 3. The study of the NN-SRCs within the nucleus can also provide insight into cold, dense nuclear matter such as that found in *neutron stars*.



Our experiment will provide the new additional set of the experimental data for p_{miss} 500 to 900 MeV/c which we can use to compare to many existing theoretical predictions.

EO7-006 Experiment

Experiment Overview



Our experiment studies short-range correlations through the triple coincidence ⁴He(e,e'pN) reaction.


A 4.4 GeV electron beam was used to knock-out one of the protons from ⁴He nuclei. The scattered electrons and knocked-out protons were detected by the Hall A High Resolution Spectrometers (HRSs) along with any recoiled nucleons in the backward direction from SRC-pairs by either BigBite or the Hall A Neutron Detector (HAND).

With high four-momentum transfer

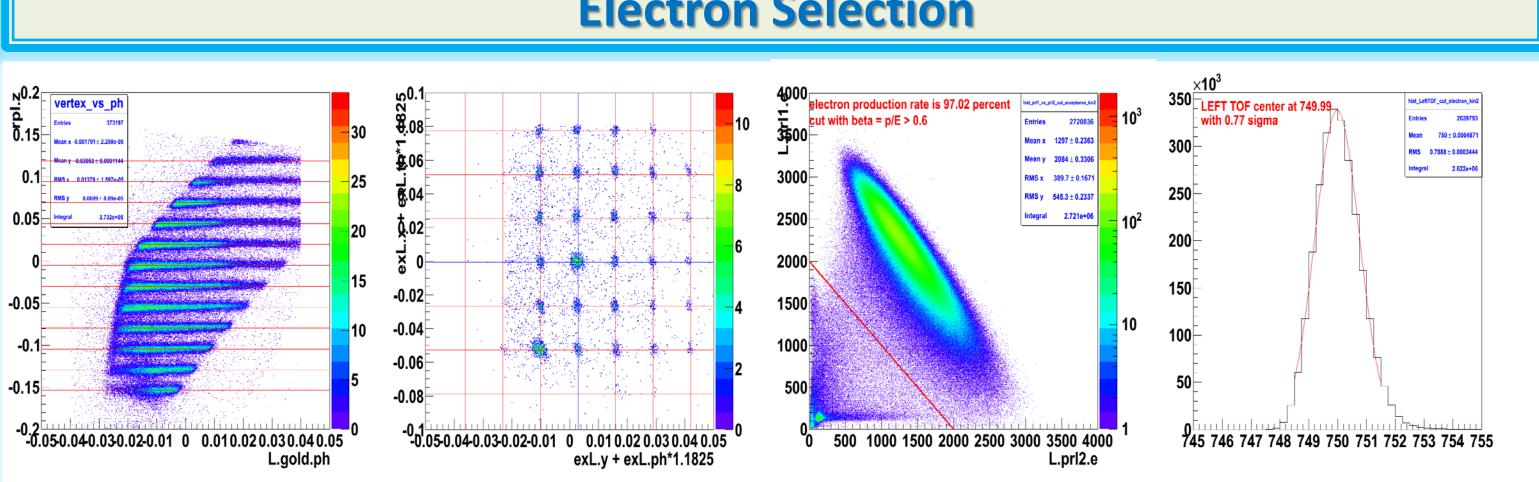
 $[Q^2 = 2 (GeV/c)^2]$, x>1, and nearly anti-parallel kinematics, we minimize Meson Exchange Current (MEC), suppress isobar contribution and Final-State Interactions (FSI), which are the competing reactions. The missing momentum we covered are from 400 to 800 MeV/c of (e,e'p) reaction.

BigBite

Neutron Detector

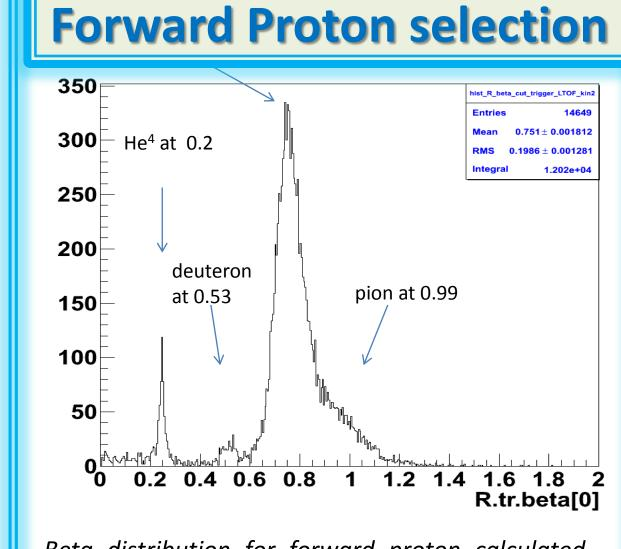


Electron Selection



a) Vertex reconstruction with high b) Sieve reconstruction shows c) Electron selection using pion resolution after optics calibration. both in-plane and out-of-plane rejector which provide 97% angle optics calibration. electron production rate.

d) Time-Of-Flight for electron with sigma 0.77 ns (using 0.5 ns TDC)



Beta distribution for forward proton calculated from S1&S2 scintillators at momentum setting 1.2 GeV. Each particle can be identified as shown.

Experiment Goals

The study of the triple reaction ⁴He(e,e'pN) will provide the ratio of the np to pp SRC-pairs in the high missing momentum region.

The ⁴He(e,e'N_{recoil}) reaction is also being studied to potentially identify nucleons

SRC-pairs without tagging the forward proton. This will improve the statistics and simplify the future experimental design.

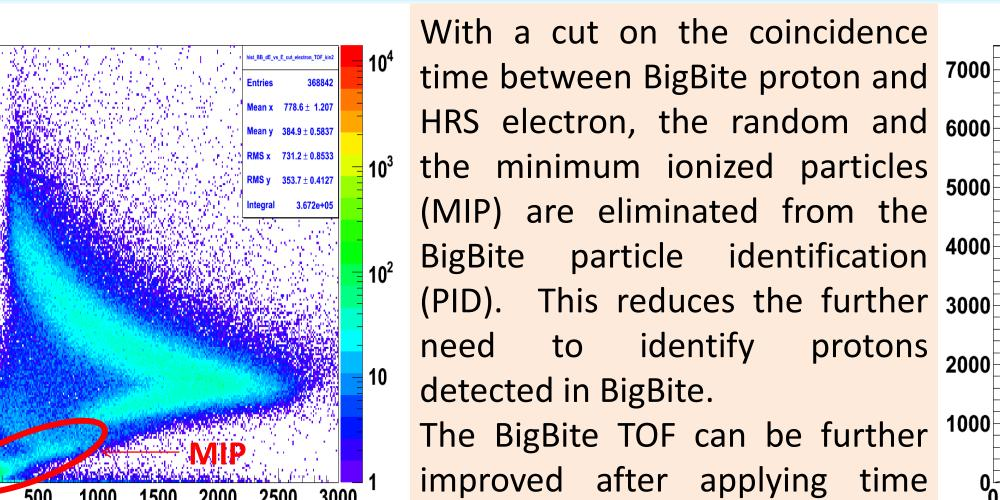
The thorough examination of the cross section for A(e,e'pN), A(e,e'N_{recoil}), A(e,e'p) will give an almost complete picture of the dynamics of the contribution from various reaction

Acknowledgement

Shalev Gilad⁽¹⁾, Douglas Higinbotham⁽²⁾, Eli Piasetzky⁽³⁾, John Watson⁽⁴⁾, Vincent Sulkosky⁽¹⁾, Aidan Kelleher⁽¹⁾, Ran Shneor⁽³⁾, Or Chen⁽³⁾, Igor Korover⁽³⁾, David Anez⁽⁵⁾, Larry Selvy⁽⁴⁾

(1)MIT (2)Jefferson Laboratory (3)Tel Aviv University (4)Kent State (5)Saint Marry's

Recoil Proton Result



a) dE vs E energy deposited using cut on electron event and electron TOF

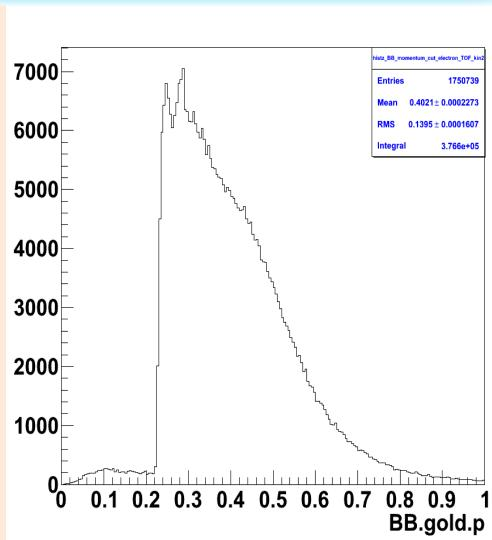
c) dE vs E energy deposited using cut on

electron event and coincidence TOF

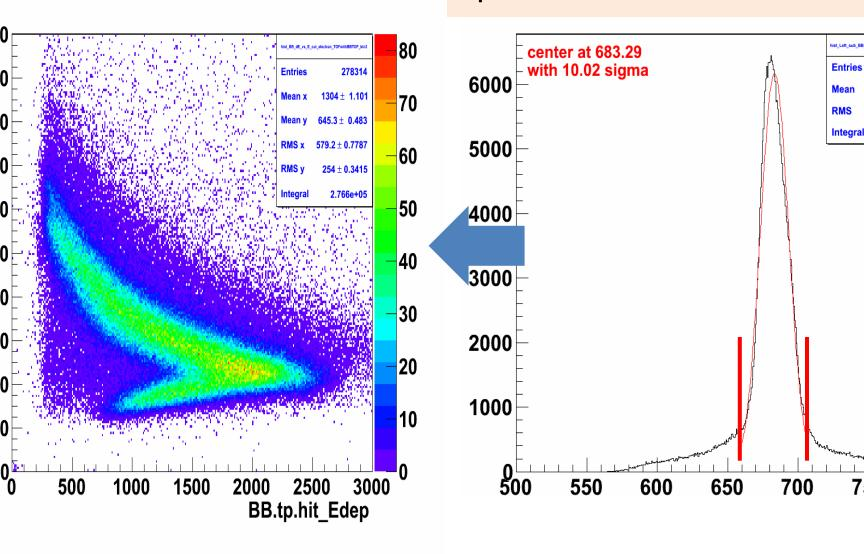
between electron and BigBite proton

time between BigBite proton and 7000 HRS electron, the random and 6000 the minimum ionized particles 5000 (MIP) are eliminated from the BigBite particle identification 4000 This reduces the further 3000 protons

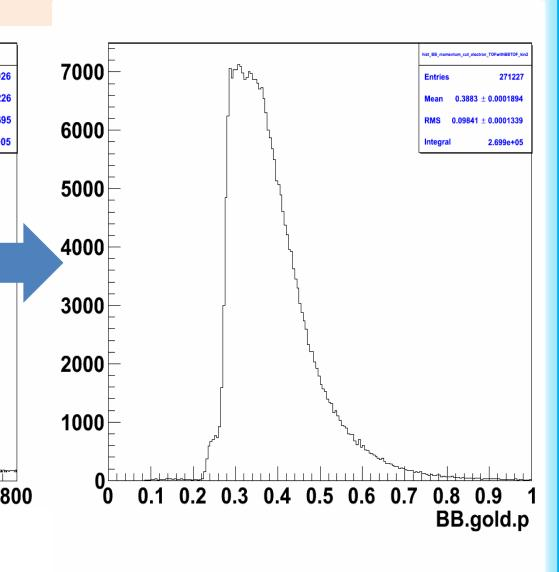
improved after applying time walk correction. The momentum reconstruction improved with a new set of optics.



be b) Momentum reconstruction with only cut on electron selection



d) coincidence TOF between electron and BigBite proton Peak.



e) Momentum using cut on electron event and coincidence TOF between electron and BigBite proton