Honeywell

RESISTORS Advanced Information

Precision Resistor Networks

Thin film resistors manufactured with chromium silicon provide a smaller solution for applications where space is at a premium; laser trimmed high precision resistors are available as standard values or custom arrays with tolerance <1%.

APPLICATIONS

- Implantable Medical Devices
- Cellular Telephones
- Avionics
- Satellites

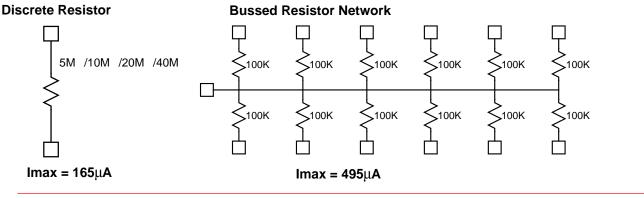


FEATURES AND BENEFITS

| Small Size | Precision thin film resistors with 2500 Ω /sq provide high value resistors in a small area. | |
|-----------------------------|--|--|
| High Value Resistors | 5M, 10M, 20M and 40M Ω resistors available as standard products. | |
| Network of Resistors | Standard resistor networks including voltage divider 1000:1, bussed resistors (100k Ω each) and a resistor with variable value of $10K\Omega - 1.1M\Omega$, by different pinouts. Custom network solutions also available. | |
| High Precision | Resistors are laser trimmed with tolerance <1%. | |
| High Quality | Manufactured on solid state semiconductor process line providing high stability and repeatability with demonstrated reliability. | |
| Assembly | Surface mount dual-line package, surface mount ballgrid or die form are optional. | |
| Temperature Coefficients | Less than 300 ppm/°C temperature tracking of <2 ppm/°C. | |

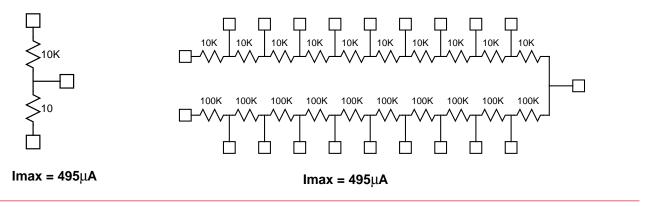
PRECISION RESISTOR NETWORKS

DISCRETE RESISTORS

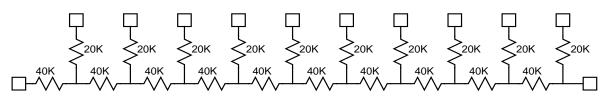


Voltage Divider

Multiple Bond Pads Resistor 10K Ω to 1.1M Ω



R2R Ladder Resistor Network



Imax = 495µA

SPECIFICATIONS

| Material | CrSi |
|-----------------------------|----------------|
| Sheet resistance | 2500Ω/sq |
| Operating temperature | -55 to 150°C |
| Max current | 165µA to 1.6mA |
| Temperature coefficient TCR | < ±300 ppm/°C |
| Tolerance | <1% |

ORDERING INFORMATION

| Part # | Resistance Value |
|------------|------------------|
| TFR05M | 5M |
| TFR10M | 10M |
| TFR20M | 20M |
| TFR40M | 40M |
| TFRBUS | See above |
| TFRDIVIDER | See above |
| TFRMULTI | See above |
| TFRLADDER | See above |
| | |

Honeywell reserves the right to make changes to any products or technology herein to improve reliability, function or design. Honeywell does not assume any liability arising out of the application or use of any product or circuit described herein; neither does it convey any license under its patent rights nor the rights of others.

Honeywell

Solid State Electronics Center 12001 State Highway 55 Plymouth, MN 55441 http://www.ssec.honeywell.com