# 3M™ D Ribbon Wiremount Socket

Metal Faced 3000 Series



- Back mount application allows grounding directly to cabinet
- Uses standard hardware
- Accepts 26-28 AWG in .050" inch flat cable or discrete wire
- Contact design efficiency enables multiple insertion/withdrawals
- Accepts .050" inch round, flat or jacketed cable
- RoHS\* compliant

Date Modified: February 21, 2005

TS-0022-16 Sheet 1 of 3

## **Physical**

Insulation

Material: Glass Filled Polyester (PBT)

Flammability: UL 94V-0 Color: Gray

Contact

Material: Copper Alloy

**Plating** 

Underplating: 100 μ" (2.54 μm) Nickel - QQ-N-290, Class 2

Wiping Area: 30 μ" (0.76 μm) Gold - MIL-G-45204, Type II, Grade C

Shell

Material: Steel

Plating: Bright Nickel - QQ-N-290, Class 2 **Strain Relief Material:** Stainless Steel - .012 [ 0.30 ] Thick

Wire Accommodation: 26 & 28 AWG Solid or Stranded

Marking: 3M Logo, Part Number Identification, Position 1

### **Electrical**

Current Rating: 1 A

**Insulation Resistance:**  $> 1 \times 10^9 \Omega$  at 500 VDC **Withstanding Voltage:** 1000 Vrms at Sea Level

#### **Environmental**

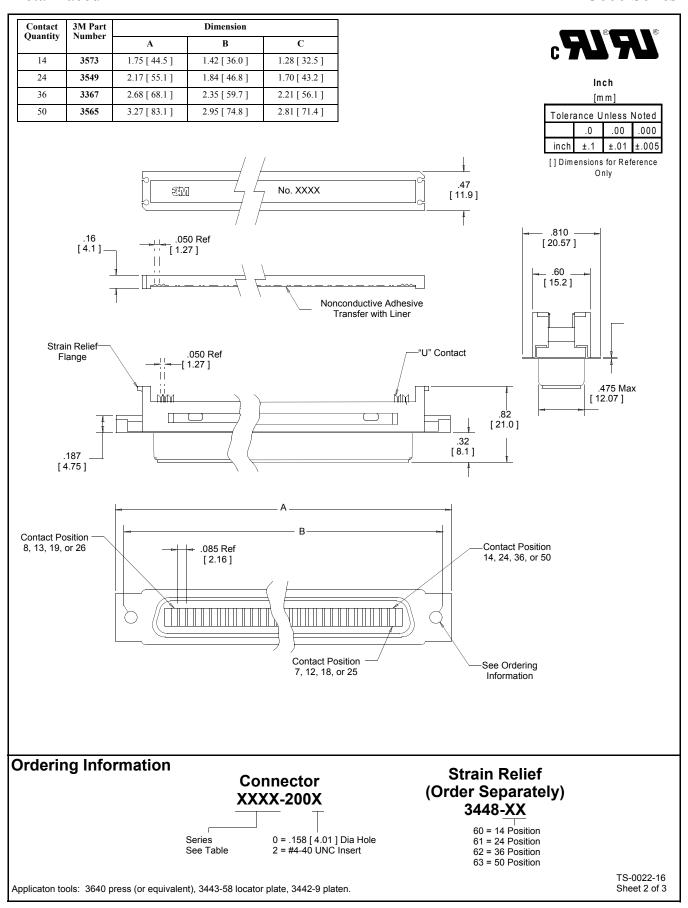
UL File No.: E68080

**Temperature Rating:** -55°C to +105°C

\*RoHS = Directive 2002/95/EC,

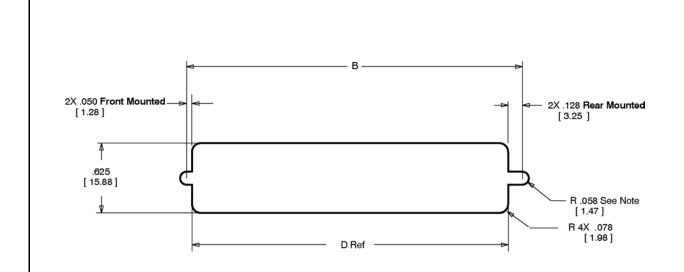
 $Restriction \ of \ the \ Use \ of \ Certain \ Hazardous \ Substances \ in \ Electrical \ and \ Electronic \ Equipment$ 

Metal Faced 3000 Series



800-225-5373

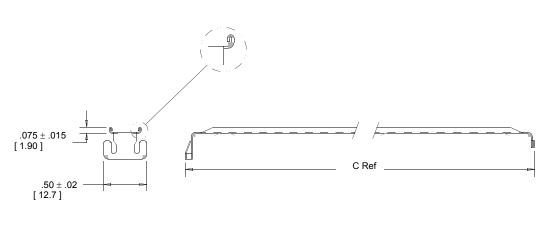
Metal Faced 3000 Series



Note:

For rear mounting of connector with IEEE-488 Type 3M Jack Socket 3341-3, use  $.098^{\prime\prime}$  [ 2.49~mm ] R.

Contact Quantity	3M Part Number	Mounting Method	Dimension D
14	3573	Front	1.315 [ 33.41 ]
24	3549	Front	1.740 [ 44.20 ]
36	3367	Front	2.250 [ 57.16 ]
50	3565	Front	2.845 [ 72.27 ]
14	3573	Rear	1.160 [ 29.46 ]
24	3549	Rear	1.585 [ 40.26 ]
36	3367	Rear	2.095 [ 53.21 ]
50	3565	Rear	2.690 [ 68.33 ]



TS-0022-16 Sheet 3 of 3

#### **Important Notice**

All statements, technical information, and recommendations related to 3M's products are based on information believed to be reliable, but the accuracy or completeness is not guaranteed. Before using this product, you must evaluate it and determine if it is suitable for your intended application. You assume all risks and liability associated with such use. Any statements related to the product which are not contained in 3M's current publications, or any contrary statements contained on your purchase order shall have no force or effect unless expressly agreed upon, in writing, by an authorized officer of 3M.

#### Warranty; Limited Remedy; Limited Liability.

This product will be free from defects in material and manufacture for a period of 1 year from the time of purchase. 3M MAKES NO OTHER WARRANTIES INCLUDING, BUT NOT LIMITED TO, ANY IMPLIED WARRANTY OF MERCHANTABILITY OR FITNESS FOR A PARTICULAR PURPOSE. If this product is defective within the warranty period stated above, your exclusive remedy shall be, at 3M's option, to replace or repair the 3M product or refund the purchase price of the 3M product. Except where prohibited by law, 3M will not be liable for any indirect, special, incidental or consequential loss or damage arising from this 3M product, regardless of the legal theory asserted.



**Electronic Solutions Division** 

6801 River Place Blvd. Austin, TX 78726-9000 www.3M.com/esd

